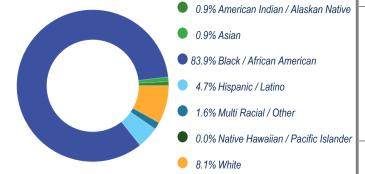


# ANNA L. LINGELBACH SCHOOL

### 2021-22 SCHOOL PROGRESS REPORT ON EDUCATION AND EQUITY

School Code | 6440 Sector | District Network | Network 6
Principal Name | Mrs Lisa Waddell
Address | 6340 Wayne Ave
Phone | 215-400-3630 Website | lingelbach.philasd.org/
Report Type | K-8 School Grades in Report | K-8
Admissions Category | Neighborhood
Turnaround Model | N/A
Receives HS Report | No
Oct 1 Enrollment | 322

#### **Student Enrollment and Demographics**



347

Total Number of Students Served for 10+ Days Over the Year

5.3%

% English Learners

18.9%

% Students with IEPs

75.5%

% Economically Disadvantaged

#### **Student Attendance**

38.3%

% Students Attending at Least 95% of Instructional Days

66.0%

% Students Attending at Least 90% of Instructional Days

# Score Level 5

## Performance

At or Above Target in

2 out of 8 Eligible Metrics

25.0 %

### **Improvement**

Insufficient Data for Score

#### **Goal Performance (All Students)**

GOAL 1 | PSSA ELA % of Students Proficient or Advanced (Grades 3-8)

Score: 36.3 %

-6.2 pts from 2021-2022 target

**NOT MEETING** 

no data prior year

GOAL 2 | PSSA ELA % of Students Proficient or Advanced (Grade 3)

Score: 54.2 %

14.9 pts above 2021-2022 target

MEETING

no data prior year

GOAL 3 | PSSA Math % of Students Proficient or Advanced (Grades 3-8)

Score: 8.9 %

-19.8 pts from 2021-2022 target

**NOT MEETING** 

no data prior year

Meeting Target
Not Meeting Target

### American Indian / Alaskan Native

Insufficient Data for Score

**Performance** 

Insufficient Data for Score

**Improvement** 

Level

#### Asian

Insufficient Data for Score

Insufficient Data for Score

#### Black / African American

Insufficient Data for Score

Insufficient Data for Score

#### **Hispanic / Latino**

Insufficient Data for Score

Insufficient Data for Score

#### Multi Racial / Other

Insufficient Data for Score

Insufficient Data for Score

#### **Native Hawaiian / Pacific Islander**

Insufficient Data for Score

Insufficient Data for Score

#### White

Insufficient Data for Score

Insufficient Data for Score

#### **English Learners**

Insufficient Data for Score

Insufficient Data for Score

#### Students with IEPs

Insufficient Data for Score

Insufficient Data for Score

#### **Economically Disadvantaged**

Insufficient Data for Score

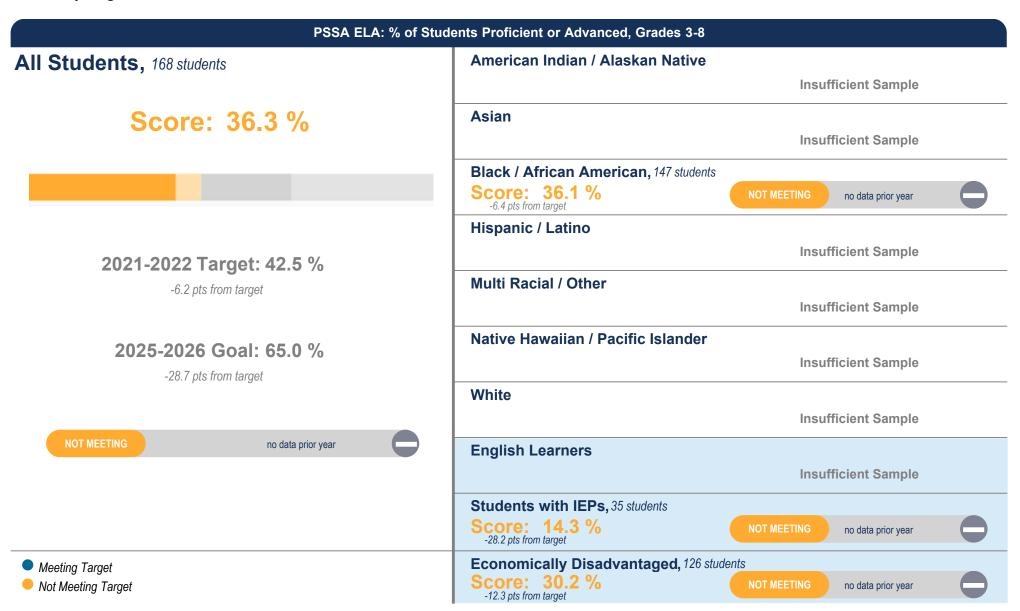
Insufficient Data for Score

### Reading/ELA: Every Student Reads On or Above Grade Level

**Goal 1 - Reading Grades 3-8** 

School Code | 6440 School Name | Anna L. Lingelbach School

**Goal 1:** The percentage of students in grades 3-8 who are proficient on the state ELA assessment will grow from 35.7% in August 2019 to 65.0% by August 2026

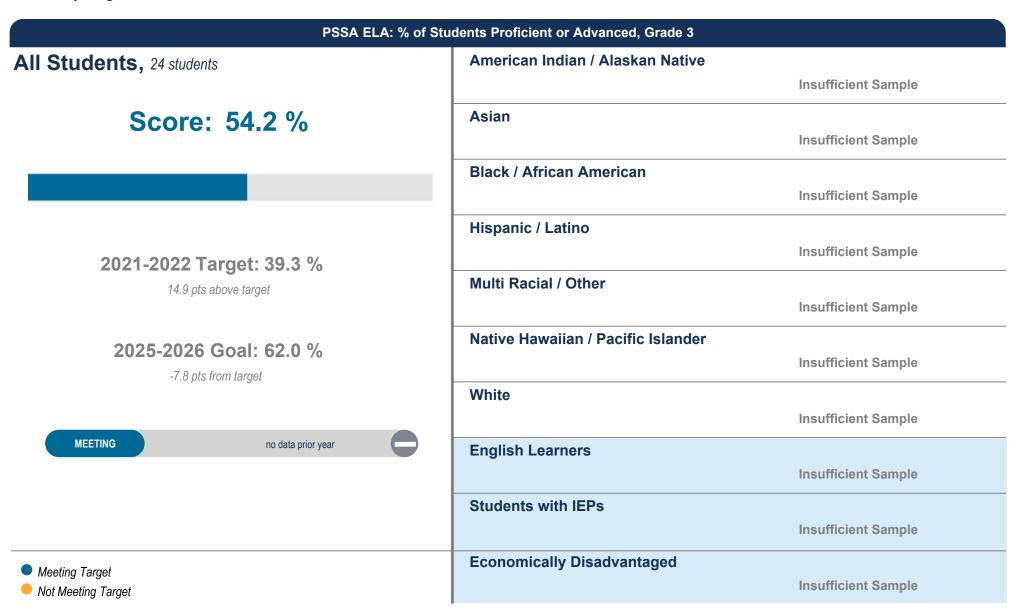


### Reading/ELA: Every Student Reads On or Above Grade Level

Goal 2 - Reading Grade 3

School Code | 6440 School Name | Anna L. Lingelbach School

**Goal 2:** The percentage of 3rd grade students who are proficient on the state ELA assessment will grow from 32.5% in August 2019 to 62.0% by August 2026

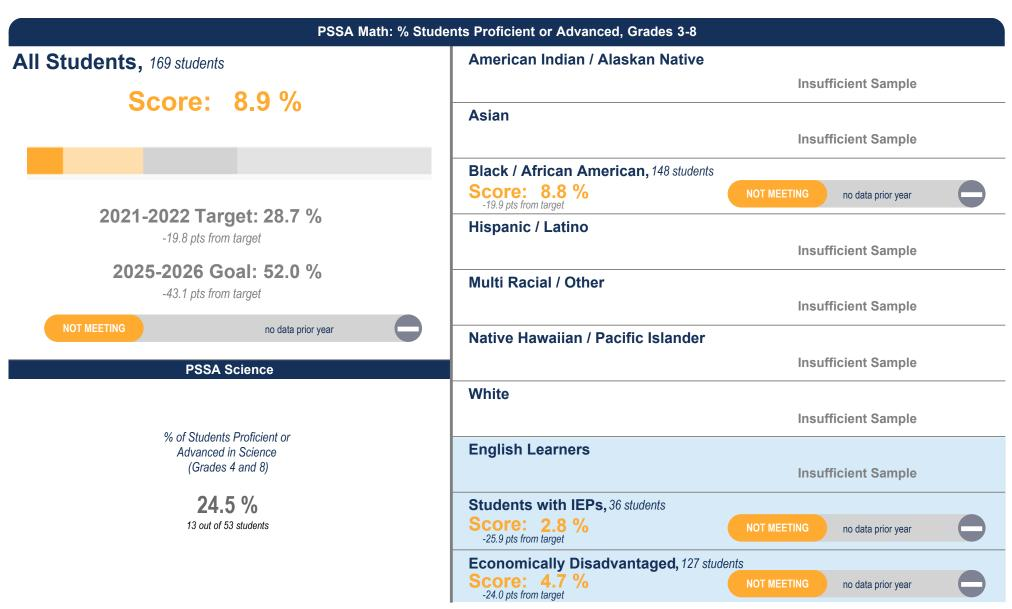


### Math & Science: Every Student Performs On or Above Grade Level

Goal 3 - Math Grades 3-8

School Code | 6440 School Name | Anna L. Lingelbach School

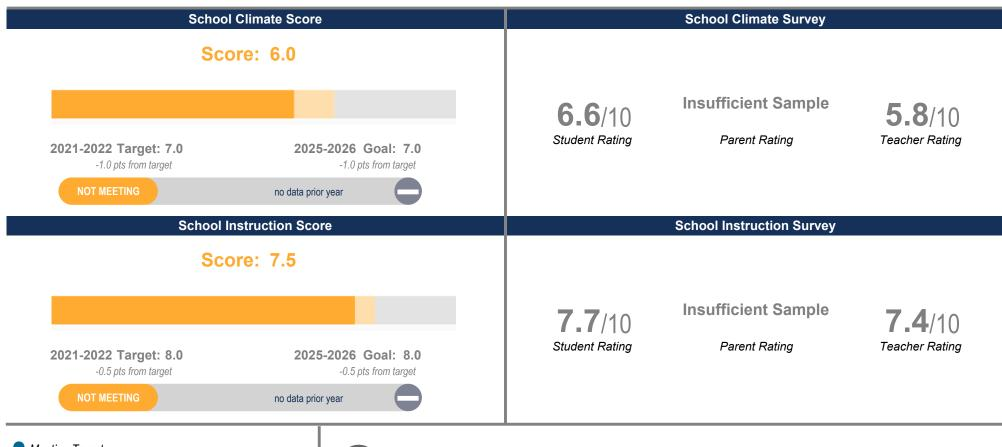
**Goal 3:** The percentage of students in grades 3-8 who are proficient on the state Math assessment will grow from 21.6% in August 2019 to 52.0% by August 2026



**Guardrail 1 - Welcoming and Supportive Schools** 

School Code | 6440 School Name | Anna L. Lingelbach School

**Guardrail 1:** Every school will be a safe, welcoming and healthy place where our students, staff and community want to be and learn each day. This means that our schools will be: 1) environmentally safe and clean; and 2) spaces with inclusive climates that provide students with access to robust social, emotional, and mental health supports.



Meeting Target

Not Meeting Target



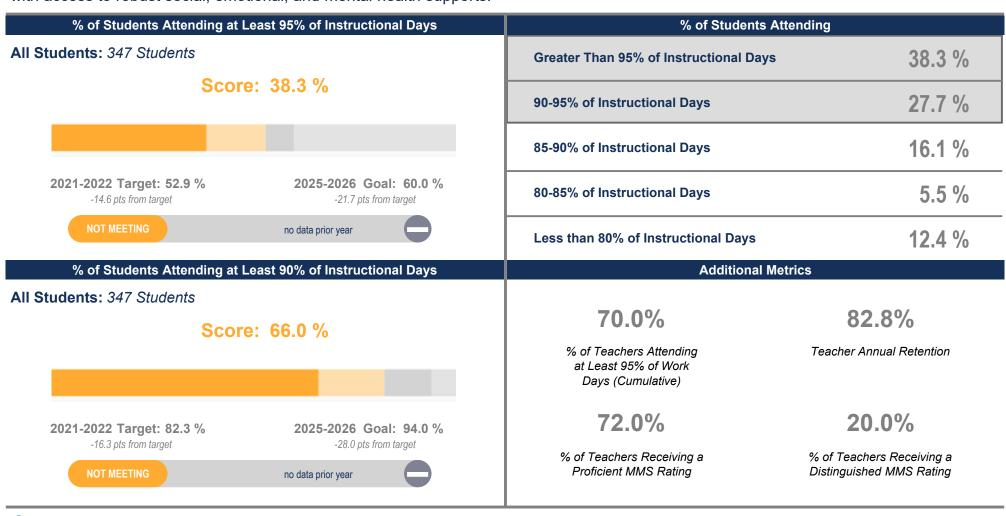
No

School Has at Least 2 Behavioral/Mental Health Support FTEs per 500 Students

**Guardrail 1 - Welcoming and Supportive Schools** 

School Code | 6440 School Name | Anna L. Lingelbach School

**Guardrail 1:** Every school will be a safe, welcoming and healthy place where our students, staff and community want to be and learn each day. This means that our schools will be: 1) environmentally safe and clean; and 2) spaces with inclusive climates that provide students with access to robust social, emotional, and mental health supports.





Guardrail 2 - Enriching and Well-rounded School Experiences

Guardrail 3 - Partnering with Parents / Family Members

School Code | 6440 School Name | Anna L. Lingelbach School

**Guardrail 2:** Every student will have a well-rounded education with co-curricular opportunities, including arts and athletics, integrated into the school experience.

**Guardrail 3:** Every parent and guardian will be welcomed and encouraged to be partners in their child's school community.

% of Students Participating in Visual / Performing Arts **School Relationship Score** % of Students Participating in Visual / Performing Arts **Insufficient Sample** 99.6 % 273 out of 274 students **Additional Metrics** Yes School Has a SAC/Parent Advisory Group Yes School Has a SAC/Parent Advisory Group That Meets Regularly Meeting Target Number of SAC/Parent Advisory Group Not Meeting Target Meetings

**Guardrail 4 - Addressing Racist Practices** 

School Code | 6440 School Name | Anna L. Lingelbach School

Guardrail 4: Our students' potential will not be limited by practices that perpetuate systemic racism and hinder student achievement.

	Suspension Disproportionality			% of Students Receiving Zero Out-of-School Suspensions			
	% of Enrollment (Total Enrollment)		% of Suspensions Given to Each Subgroup	All Students: 347 Students			
All Students	(322)						
American Indian / Alaskan Native	0.9 %	(3)	0.0 %	95.7 %			
Asian	0.9 %	(3)	0.0 %				
Black / African American	83.9 %	(270)	91.7 %	<b>2021-2022 Target</b> 0.7 pts above to		<b>2025-2026 Goal: 95.0 %</b> 0.7 pts above target	
Hispanic / Latino	4.7 %	(15)	8.3 %	MEETING	no da	ta prior year	
Multi Racial / Other	1.6 %	(5)	0.0 %	2026 GOAL	no da	на рпогуван	
Native Hawaiian / Pacific Islander	0.0 %	(0)	0.0 %	% of Students Qu	ualified to Attend Criteri	a-Based High Schools	
White	8.1 %	(26)	0.0 %	All Students	Black / African American	Hispanic / Latino	
English Learners	5.3 %	(17)	4.2 %	78.1 %	78.6 %	Insufficient Sample	
Students with IEPs	18.9 %	(61)	25.0 %				
Economically Disadvantaged	75.5 %	(243)	91.7 %	<ul><li>Meeting Target</li><li>Not Meeting Target</li></ul>			